

FAP42TEN

Strategy Series® II 4" Loudspeaker System



Features

- Extended low frequency response from the 285 in³ optimally tuned and ported deep drawn, galvanized steel enclosure
- Easy installation in drop tile or sheetrock ceilings via C-Ring / V-Rail tile bridge and "Dog Leg" mounting system (Included)
- Front mounted tap selector switch for easy system tuning adjustments includes transformer bypass setting for 8Ω / direct coupled operation
- Unique "trap door" input section allows for through conduit runs with rigid or flex conduit
- 4 Pole detachable Phoenix style / Euro connector allows easy pre-wiring and is convenient for daisy chaining additional Strategy Series full range speakers or subwoofers
- "Press fit" grilles blend better into contemporary architecture
- Enhanced quality 70.7V / 100V internal transformers minimize insertion loss and maintain low frequency response while providing increased output for higher SPL applications
- EN54-24 Certified
- ISO 7240-24 Certified
- Ingress Protection (EN54-24): IP21C

Applications

The EN54-24 certified FAP42TEN combines superior coaxial loudspeaker performance with wide dispersion and easy installation. A low profile enclosure and wide coverage make the FAP42TEN a perfect choice for low ceilings. The FAP42TEN will satisfy the needs of owners, architects, contractors, and consultants by delivering true, high fidelity sound reproduction in an attractive and easy-to-install system. The FAP42TEN is ideal for high-intelligibility voice, music, and signal reproduction in commercial, industrial, and institutional applications.

General Description

The EN54-24 certified FAP42TEN's 130° dispersion angle effectively reduces the number of loudspeakers necessary to achieve coverage in distributed systems with low ceilings.

The loudspeaker component matches the performance of the legendary AtlasIED Strategy FA Series. High quality construction 4" coaxial cone type driver includes a 1" voice coil and polypropylene cone with a butyl rubber surround. The 19mm coaxially mounted tweeter is constructed of PEI. A high sensitivity level means less power may be required to achieve the desired SPL. This loudspeaker is factory assembled in an optimally tuned & ported deep drawn enclosure and includes a specially designed 16 Watt low saturation 70.7V / 100V transformer. A convenient front mounted selector switch allows tap selection without the need to remove the speaker from the ceiling. This switch also includes a

transformer bypass setting for 8Ω direct coupled operation.

Specifications

Power Rating Transformer Taps at 70.7V Frequency Response Sensitivity(1W / 1M) EN54-24 Sensitivity(1W/4m) Woofer Woofer Magnet Weight Enclosure Volume HF Driver Diameter Overall Height Cut-Out Diameter

25 Watts (8Ω) 1, 2, 4, 8, & 16 Watts & 8Ω Bypass 72Hz – 20kHz (+-5dB) 88dB Average 72dB 4" Poly Cone with Butyl Rubber Surround 10oz (364g) 285 in³ Coaxially Mounted PEI Dome Tweeter 10 1/2" (267mm) 8 7/8" (225mm) 9" (229mm)

Due to continual product development, specifications are subject to change without notice. ATS007059 RevB 6/22 Atlas Sound L.P. IED is a Registered Trademark of Innovative Electronic Designs LLC. All rights reserved. ©2022 Atlas Sound LP The Atlas "Circle A", Soundolier, and Atlas Sound are trademarks of. All other Trademarks are property of their respective owners. No endorsement is implied. [

🖉 Atlas IED 🕪


Mounting Accessories

Mounting is simplified with Strategy style "Dog Leg" tabs that allow easy installation into drop tile or drywall ceilings with provided tile bridge assembly. The tile bridge consists of two "V" shaped formed mounting rails and a C-Ring assembly. The C-Ring can be attached to the rails with the screws provided to extend support to the T-bar grid in suspended ceiling applications. Multiple hole locations are provided to allow the C-Ring to be positioned to the outer edge of the tile if necessary.

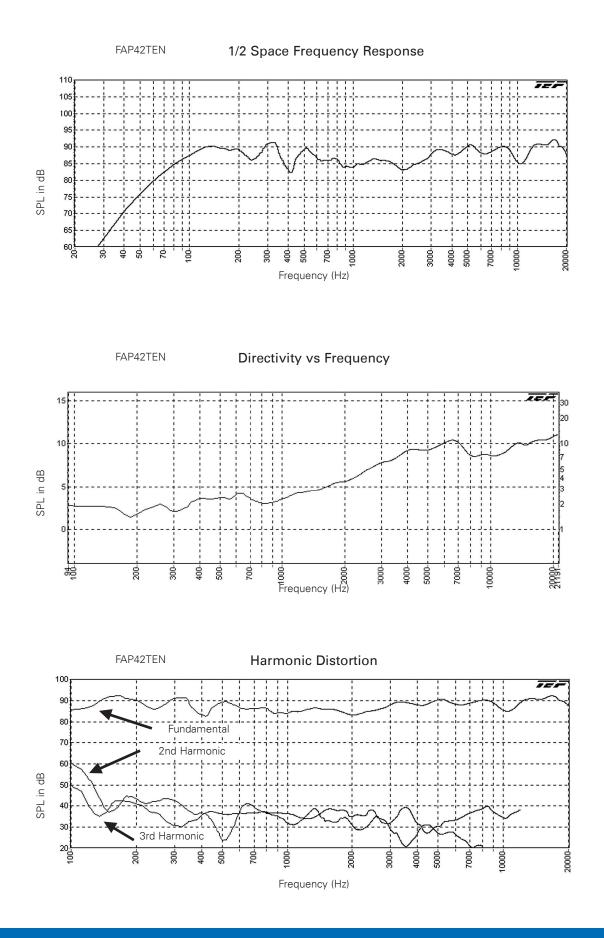
For existing dry-wall applications the tile bridge C-Ring and support rails can be inserted into the hole cut for the FAP42TEN. For easy positioning the "V" shaped support rails match the shape of the C-Ring tabs for easy maneuvering and location when working "blindly" above the deck.

A uniquely designed "easy access" input panel on the side of the enclosure allows for conduit runs using flexible conduit. Wiring terminals are concealed below this cover for easy daisy chain wiring to other full range loudspeakers or AtlasIED FAPSUB subwoofers. The package includes an attractive press-fit grille which nicely matches contemporary architecture. For new construction drywall ceiling applications, the optional FAP42-TR trim ring is available. This unit provides a marked location for drywall installers to cut around essentially reserving the desired location in the ceiling until final installation of FAP42TEN. Mounting holes are provided to accommodate 16" or 24" OC stud / joist mounting.

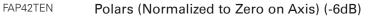
A support ring is also provided on the top of the FAP42TEN enclosure to facilitate an auxiliary support cable. It Is recommended that this secondary support be utilized in drop ceilings for safety and seismic considerations.

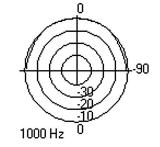


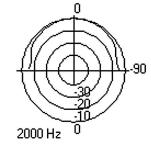
🕲 Atlas IED 🔟

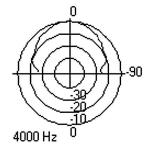


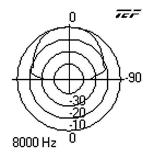














Architect and Engineer Specifications

System shall include a high performance 4" coaxial loudspeaker, ported bass reflex enclosure and press-fit grille for conventional ceiling installation.

Frequency response for the system shall be 75Hz - 20kHz ($\pm 7dB$). Sensitivity shall be 72dB (1W/4m) average. Loudspeaker shall be comprised of a 4" coaxial cone driver constructed of polypropylene with a butyl rubber surround. The 19mm tweeter shall be constructed of PEI. Magnet shall be a minimum of 10oz. (264g) and the voice coil diameter shall be 1" (25mm).

Transformer shall be a 70.7V / 100V type with 1, 2, 4, 8, and 16 watt primary taps (@70.7V) with a front mounted tap selector switch to include a transformer bypass setting for 8Ω / direct coupled operation.

Enclosure shall be a deep drawn steel enclosure design. Internal volume shall be 285 in3. To facilitate connection in conduit systems, enclosure shall be equipped with an access panel covering a recessed terminal cup. This cover shall provide a combination 3/4" (19mm inside diameter)/ 1" (25mm inside diameter) knock-out on the side access and a top access compression fitting / strain relief to facilitate flexible conduit up to 22mm outside diameter or 1" (25mm inside diameter) conduit when the compression fitting is removed.

External wiring shall be accomplished via a removable lockable wiring connector with screw-down terminals to provide both secure wire termination and pre-wiring capability before loudspeaker installation. The 4-pole locking connector shall facilitate in/ out connections and shall be located in the recessed area behind the conduit access panel.

Seismic support eye shall be provided on top of enclosure for additional suspension point when used in drop tile ceilings. Construction of enclosure shall be a minimum of 18-gauge, deep drawn galvanized metal.

The system shall include a support backing plate to reinforce the ceiling material and tile support rails for use on either 2' x 4' (609mm x 1219mm) or 2' x 2' (609mm x 609mm) suspended ceiling tiles. This assembly can all be installed from beneath the ceiling tile.

Overall front face diameter shall not exceed 101/2" (267mm); overall depth from the bottom of the ceiling shall not exceed 87/8" (225mm). Grilles shall be press-fit, manufactured from 24-gauge perforated steel mesh and finished in white epoxy. Round grille shall be 87/16" (214mm) diameter.

The loudspeaker shall be the AtlasIED FAP42TEN.