🖉 Atlas <mark>IED. ||||</mark>

IP-APX

PoE+ Weather Resistant Constant Directivity IP Horn with Rotating Bell and Wall/Pole Mount



Features

without notice. ATS006631 Rev E 10/22

Atlas Sound L.P. IED is a Registered Trademark of Innovative Electronic Designs LLC. All rights reserved.

Due to continual product development, specifications are subject to change

Network Features

- Dynamic or Static IP Address
- IEEE 802.3 10/100Base-T Ethernet
- IEEE 802.1g Tagging
- IEEE 802.3at Compliant

Audio Codec Support

- G.711 u-law / a-law (16 kbit/s)
- G.729 Wideband Audio (64 kbits/s)

Auto Registration

- SLP for Singlewire Applications
- DHCP Option 72 for Syn-Apps / Intrado Applications
- IEDNet+ for AtlasIED Applications

Static Configuration

HTTP GUI for Static Configuration

Audio Features

- Integrated Amplifier with Secondary 8 output
- Aux Audio Line-In Balanced (2.8Vpp 10K)
- Aux Audio Line-Out Balanced (2.8Vpp 10K)

Additional Features

- 2 General Purpose Inputs
- 1 General Purpose Output (2A @ 30 VDC)
- Phone / Night Loud Ringer
- External Power Supply Option
- Highly Efficient Horn Speaker Provides Greater Output and Coverage

General Description

AtlasIED IP-APX is a weather resistant constant directivity high-output IP horn with rotating bell and wall / pole mount. It compliments the Unified Communications (VoIP Communications) investment including on-premises and hosted infrastructure platforms so that announcements can be pushed to people and spaces beyond the world of desktop telephony communication, breaking any traditional audio-path barriers.

The AtlasIED IP-APX IP Endpoint features a 60° x 40° constant- dispersion pattern across the controlled frequency band of 1.25-10 kHz. The rotating bell pivots in precise 15° increments for exact on-site positioning of projection angles. A triple lock security mounting method saves installation time and provides long-term stability.

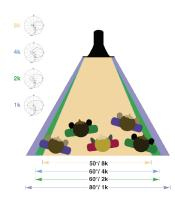
Applications

AtlasIED IP-APX registers as a communication endpoint directly within Singlewire®, AtlasIED®, Syn-Apps® and Intrado® notification applications, supporting audio broadcast to enhance physical security while improving day-to-day communications through advanced alerting, bell schedules and pre-recorded & scheduled announcements, while leveraging the wide area network (WAN) or local area network (LAN) architecture.

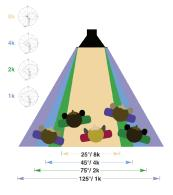
AtlasIED IP-APX supports Call Manager publisher subscriber SIP Service call processing failover. This service provides remote location callprocessing redundancy when access to the centralized Call Manager is interrupted because of a WAN outage. In Cisco® UMC environment, IPX endpoints can register to either Cisco's basic or advanced 3rd party SIP device service for paging functionality. IPX must use Cisco's advanced 3rd party SIP device service when registering to a publisher subscriber configuration.

IP-APX endpoint can register as a SIP device directly to a SIP device directly to a SIP server or VoIP Communications Manager for critical alerts and public address applications.

APX Beamwidth Controlled Coverage Across a Wide Freq. Range



Conventional Horn Beamwidth Collapsing Coverage Across a Wide Freq. Range



🖉 Atlas <mark>IED 🕪</mark>

1601 JACK MCKAY BLVD. ENNIS, TEXAS 75119 U.S.A. TELEPHONE: (800) 876-3333 SUPPORT@ATLASIED.COM

AtlasIED.com



System		
Туре	PoE+ Weather Resistant Constant Directivity IP Horn with Rotating Bell and Wall / Pole Mount	
Operation Temp	20°C (-4°F) to 70°C (158°F)	
Indicators	Network Status (On Control Board)	
Frequency Response (+/- 5dB)	400 - 7,500 Hz (Nominal)	
Vertical Coverage	40° (-6dB, 2000 Hz Octave Band)	
Horizontal Coverage	60° (-6dB, 2000 Hz Octave Band)	
Directivity Factor (Q)	26 @ 2 kHz	
Max SPL at 1m	121dB at 25 Watts (Peak)	
General Purpose Interface	Two Trigger Inputs / One Relay Output (2A @ 30 VDC)	
Transducers		
LF Transducer Qty and Size	N/A	
HF Transducer Qty and Size	(1) 14.62" (371.35mm) X 10.13" (257.3mm) Bell with Double Entrant Compression Driver	
HF Crossover Frequency	400 Hz	
Voice Coil Size	1.25" (32mm)	
Cone Material	High-Impact, Neutral- Grey Polycarbonate Resin with UV Light Inhibitor	
Sensitivity	107dB at 1 Watt / 1 Meter Average	
Amplification		
Туре	Single-Channel Class D Topology with Primary and Secondary Outputs	
AC Power Input	PoE+ and External 24VDC	
Power Rating (RMS)	25 Watts Max (802.3at)	
THD	<0.2%	
Cooling	Passive / Convection	
Driver Protection	Built-In Limiter and HP Filter	
Audio Inputs and Outputs		
Input: Analog Audio Type(s)	One Balanced Line Level	
Input: Analog Connectivity	Secured Screw Terminal Block	
Input: Network Audio Type(s)	G.711 U-Law / A-Law and G.722 Capable	
Input: Network Connectivity	RJ-45 female	
Output: Analog Audio Type(s)	One Balanced Line Level	
Output: Analog Connectivity	Secured Screw Terminal Block	
Output: Digital Audio Type(s)	G.711 U-Law / A-Law and G.722 Capable (Multicast)	
Output: Digital Connectivity	N/A	
Output: Speaker Level	8 , 25W (802.3at)	
Output: Speaker Connectivity	Primary and Slave Secured Screw Terminal Block	
Software		
AtlasIED GCK Compatible Version	7.0+	
InformaCast Advanced Compatible Version	4.0+	
InformaCast Fusion Compatible Version	3.0+	
Syn-Apps SA-Announce Compatible Versions	9.0.18+	
Intrado Revolution Compatible Versions	V2017.3.1+	
Network		
Ethernet	IEEE 802.3 10/100Base-T	
POE	IEEE 802.3at Compliant	
VLAN	IEEE 802.1g Tagging	



Protocols	
IP Addressing	DHCP / Static
LLDP-MED	PoE Power Negotiation
Auto-Registration	HTTP / Service Location Protocol / IEDNet+ / DHCP Option 72
Time	NTP or Host Server
Telephony	SIP
Enclosure	
Color	Pantone Warm Gray 3 C - RAL 7044
Grille Material	N/A
Baffle Material	N/A
Mounting / Rigging Provisions	Sturdy Die-Cast Base May Be Mounted to 1-gang, 2-gang, and 4" Square E.O. or Band to Pole
Safety Agency Ratings	ETL Listed to Comply with 62368-1, CSA C22.2 #62368-1, IEC 62368-1 CB Scheme and FCC
Ingress Protection	IP-56
Logo	Blue
Product Dimensions (HxWxD)	8.02" x 14.61" x 13.86" (204mm x 371mm x 352mm)
Shipping Dimensions (HxWxD)	14.25" x 14.875" x10.32" (362mm x 377.8 mm x 262.1mm)
Net Weight - Ibs	6.45 lbs (2.92 kg)
Shipping Weight - Ibs	7.75 lbs (3.51kg)
Warranty Coverage	
Warranty Period	1 Year

NOTES:

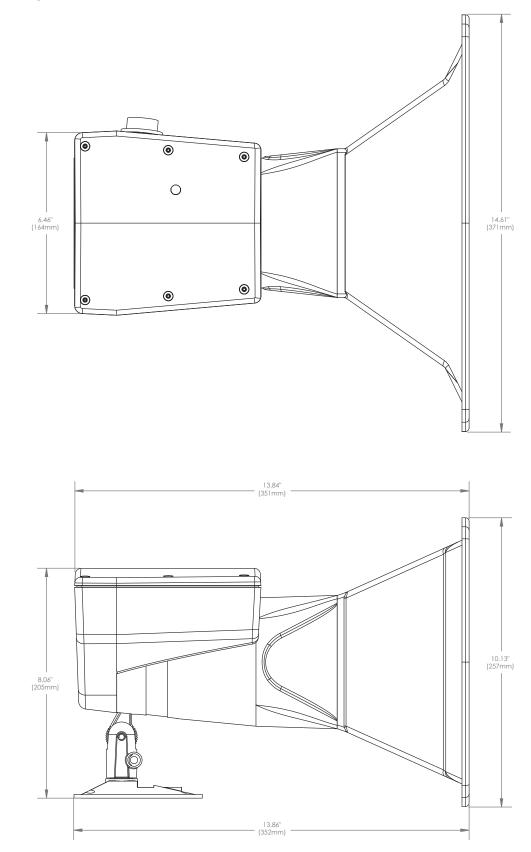
1. Sensitivity: Half space pink noise measurement at 6ft (1.8 m) at 20% power; extrapolated to 1 meter and an input of 2.83 volts RMS.

2. Watts: All wattage figures are caluclated using the rated nominal impedance.

3. Frequency response and sensitivity are half-space measurements.

🕲 Atlas <mark>IED 🔲</mark>

Dimensional Drawings



🖉 Atlas <mark>IED. M</mark>

1601 JACK MCKAY BLVD. ENNIS, TEXAS 75119 U.S.A. TELEPHONE: (800) 876-3333 SUPPORT@ATLASIED.COM

Architect and Engineer Specifications

The unit shall be AtlasIED model IP-APX. The PoE+ weather resistant constant directivity IP Horn with rotating bell system shall include factory assembled rotating bell, IP addressable PCB amplifier / control, sturdy diecast base and an IP56 rating.

The weather resistant constant directivity IP Horn with rotating bell system shall have an overall frequency response of 400-7,500 Hz (nominal), 500-5000 Hz (± 5dB). Sound pressure level shall be 107dB at 1 Watt / 1 meter, and max peak output at 1m shall be 121dB SPL. The impedance shall be 8 ohm and a voice coil diameter of 1.25" (32mm).

The horn's rotating bell shall provide a 60° x 40° constant-dispersion pattern across the controlled frequency band of 1.25-10 kHz. The rotating bell shall include pivots in precise 15° increments for exact on-site positioning of projection angles.

The amplifier / control board shall incorporate conformal coating to protect against moisture, dust, chemicals, and temperature extremes. It shall include a single-channel class D topology amplifier with primary and secondary outputs capable of producing 25-watts RMS when using an IEEE 802.3at compatible PoE+ switch or 24VDC local power supply. The secondary output shall share the same factory EQ and crossover settings as the primary output to support an optional passive speaker of the same type. Interconnect shall be via female water-resistant RJ-45 connector mounted to the side of the enclosure.

The amplifier/control board shall include (2) logic inputs, (1) relay output, (1) auxiliary balanced line level audio input and (1) balanced line level audio output. The auxiliary line level input shall include an auto mute function that is activated when a broadcast is sensed from the control application.

The amplifier/control board shall receive announcements and messages using dynamically routed data on a standard Ethernet network. It shall include a Graphical User Interface (GUI) for SIP configuration. The SIP implementation shall support standards G.711, G.722 and RTP protocols. The GUI shall configure and manage logic inputs, relay outputs, and auxiliary audio input.

All control functionalities shall be determined via software. It shall be compatible with AtlasIED's Discovery Tool, AtlasIED's GCK, Syn-Apps' SA-Announce or Intrado's Revolution, Singlewire's InformaCast software platforms and SIP standalone.

The PoE+ weather resistant constant directivity IP Horn with rotating bell system shall be Molded of High-Impact, Neutral- Grey Polycarbonate Resin with UV Light Inhibitor Preventing Embrittlement or Discoloration and shall incorporate a Sturdy Die-Cast Base that may be mounted to 1-gang, 2-gang, and 4" Square E.O. or Band to Pole. The overall dimensions shall be H 8" x W 14 5/8" x D 13 7/8".