

#### **TECHNICAL DATA SHEET**

#### **PRODUCT SUMMARY**

The FC-8ST ceiling subwoofer is specifically designed to complement the full range of IsoFlare™ FC ceiling speakers, both in performance an aesthetics.

The FC-8ST will deliver rich, impactful low-end performance in applications requiring premium sonic quality and additional headroom with exceptional reliability, all in an architect/designer/installer friendly package.

The 200mm (8.00") high excursion driver with weatherized multi fiber paper pulp cone, butyl rubber surround, and 2nd order 140Hz passive low pass filter are mounted in an optimally tuned, injection molded, front baffle manufactured from UV/weather resistant UL94V-0 ABS material.

Integration with FC ceiling speakers can be further enhanced via the AtlasIED Atmosphere DSP platform.

The FC-8ST is supplied with C-Ring and Tile Bridges



#### **KEY FEATURES**

- Patented toolless high travel secure-clamp mechanism for fast and trouble-free installation.
- Bezel-less grille magnetically secured removable logo. Allows for a single step painting process if necessary. No requirement for adaptors to accommodate optional square grilles.
- · Weather treated multi fiber cone.
- Full bandwidth exceptionally low insertion loss 60W 70/100V transformer.
- · Easy Access Tap Rotary Selector Switch.
- · Enhanced voicing presets available via AtlasIED Atmosphere platform .

#### APPLICATIONS

- Boardrooms & Corporate Offices
- Airports, Convention Centers, Hotels
- Casinos
- · Houses of Worship
- Retail Outlets, Shopping Malls
- Museums
- Lounges / Bars
- Sports Facilities
- Health Clubs
- Performing Arts Centers
- Education Facilities
- Cruise Ships
- Courtrooms
- Multizone Foreground Music & Paging Systems





### **TECHNICAL DATA SHEET**

### **AUDIO SPECIFICATIONS / PERFORMANCE**

| SYSTEM                                    | FC-8ST   |
|---|--|
| Туре                                      | Direct Radiating Ceiling Subwoofer (Blind Mount) |
| Frequency Range (-10dB) <sup>1</sup>      | 40Hz <sup>6</sup> - 200Hz                        |
| Frequency Response (+/- 3dB) <sup>1</sup> | 47Hz - 140Hz (passive low pss filter)            |
| System Sensitivity (1W @ 1m) <sup>2</sup> | 92dB   |
| Nominal Coverage Angle (-6dB)             | 180°   |

#### **POWER HANDLING<sup>3</sup>**

| Average   | 90W   |
|---|---|
| Programme   | 180W  |
| Peak  | 360W  |
| Recommended Amplifier Power                           | 180W @ 8 ohms                                   |
| Nominal Impedance                                     | 8 ohms  |
| Transformer Taps - via rotary selector switch 70/100V | 60W, 30W, 15W, 7.5W (3.8W70V) & Low Z operation |

#### **RATED MAXIMUM SPL<sup>4</sup>**

| Average                             | 112dB |
|-------------------------------------|-------|
| Peak                                | 118dB |
| With Max. Transformer Tap - Average | 110dB |

#### TRANSDUCERS

| Low Frequency | 8" (200mm) long throw woofer                        |
|---------------|---|
|               | Treated Multi Fiber Paper Cone, Santoprene Surround |





#### **TECHNICAL DATA SHEET**

#### **AUDIO SPECIFICATIONS / PERFORMANCE**

#### **ENCLOSURE**

| Back can                               | Powder Coated Steel (Black)  |
|--|--|
| Baffle                                 | High Impact ABS UL-V0 (Black)  |
| Grille                                 | Steel, weather resistant coating (White)   |
| Safety Features                        | Safety ring for load bearing safety bond   |
| Clamping design                        | SafetyFirst™ with locking dog legs<br>Min/Max Clamping Range - 0.33"-1.70" (8.38mm-50.8mm)     |
| Cable Entry Options                    | Cable clamp & squeeze connector for conduit up to 0.87" (22 mm)                                |
| Input Connection                       | Removable locking Euroblock connector with screw terminals & loop through facility             |
| Safety Agency Rating                   | UL1480A, UL2043, CE<br>Suitable for use in air handling spaces per NFPA90 & NFPA70             |
| Ingress Protection                     | IP44   |
| Operating Temperature                  | -40°F to 140°F (-40° C to 60° C)   |
| Environmental Testing                  | Salt Spray   |
| Cutout Diameter                        | Ø 11.57" (294mm)   |
| Bezel diameter                         | Ø 12.75" (323.9mm)   |
| Grille Diameter                        | Ø 13.07" (332mm)   |
| Front of ceiling to rear of back can   | 12.63" (321mm)   |
| Front of ceiling to top of safety loop | 13.42" (341mm)   |
| Included Accessories                   | C-Ring, tile-bridge kit, paint mask, cut-out template, round white grille                      |
| Optional Accessories                   | Plaster (mud) ring, round black grill, square white grill, square black grill, tile bridge kit |
| Packed Quantity                        | 1  |
| Shipping Dimensions (HxWxD)            | 16.2" x 28" x 20.1" (41cm x 71cm x 51cm)   |
| Net Weight - Ibs (per unit)            | 18.3 lbs (8.3kg)   |
| Shipping Weight - Ibs                  | 28.9 lbs (13.1kgs)   |

Notes:

1 - Average over stated bandwidth, full space, IEC Baffle 2 - Unweighted pink noise input, measured at 1 meter on axis 3 - Long term power handling capacity as defined in EIA - 426B test

4 - Calculated from rated noise power and sensitivity 5 - 1k-10 k Hz average 6 - Recommended High-Pass (24dB/Oct)

A full range of measurements, performance data, Ease™ and CLF Data can be downloaded from www.atlasied.com.

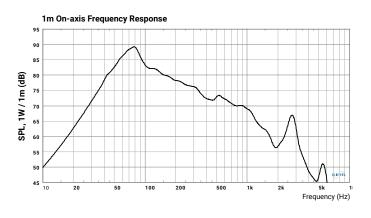


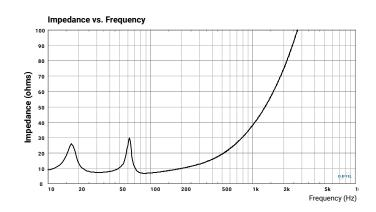
### **TECHNICAL DATA SHEET**



#### PERFORMANCE MEASUREMENTS





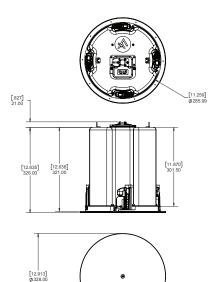




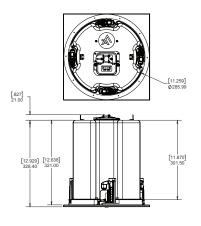


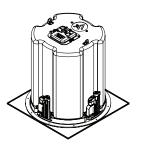
## **TECHNICAL DATA SHEET**


### DIMENSIONAL DRAWINGS















#### **TECHNICAL DATA SHEET**

#### ARCHITECT AND ENGINEER SPECS

The Ceiling Subwoofer System shall be of a flush-mount design with an internal 2nd order 140Hz passive low pass filter and a 60W low insertion loss 70/100V transformer for use in constant voltage distributed lines. A high excursion 8-inch multi fiber woofer with Santoprene rubber surround, shall be housed in a proprietary injection molded ABS UL94V-0, UV fade resistant vented baffle. The back can shall be of powder coated steel construction. A recessed termination box shall be integrated with the back can, a removable connector with screw terminals for secure wire termination with "loop through" facility shall be provided. Strain relief will be provided by a clamping mechanism for use with plenum rated cable or conduit. The loudspeaker shall incorporate a toolless high travel dog-leg mechanism. It shall utilize a one-piece bezel-less grille and an optional square grille if required.

The loudspeaker shall comply with the following safety standards; UL1480A, UL2043, CE.

The loudspeaker shall meet the following performance specifications: On-axis system frequency range shall be 40 Hz to 200Hz (-10 dB). The broadband sensitivity shall be 92 dB (2.83 V at 1m) SPL in full-space environment with recommended high-pass protection. The long-term power handling rating shall be 90W as defined in EIA-426B. The maximum continuous output shall be 112 dB SPL and the maximum peak output shall be 118 dB SPL. The nominal coverage pattern shall be essentially omnidirectional. The transformer shall have power taps 60W, 30W, 15W, 7.5W (3.8W 70V), plus an 8-ohm bypass, selectable using a rotary switch located on the front baffle. The loudspeaker Euroblock input connections shall allow for direct connection to 70-volt, 100-volt, or low-impedance amplifiers.

The loudspeaker grille diameter shall be 13.07" (332mm), and 13.42" (341mm) deep (to top of safety loop). The unit net weight shall be 18.3lbs (8.3kg).

Two support rails and one C-Ring shall be included.

The warranty shall be 5 years.

The loudspeaker shall be the Atlas + Fyne FC-8ST.

